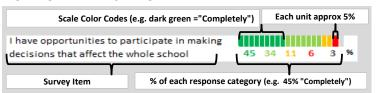
INSTITUTO ACAD CHTR

MY VOICE, MY SCHOOL Parent/Guardian Survey 2014 Report

HOW TO READ THIS REPORT



MEASURE SCORES

• Scores are calculated by aggregating the response items in that measure, giving more weight to those reponse items that are harder to agree with.

· Because schools are compared to other schools in the district, performance may be labeled "weak" despite having a majority of positive responses to individual items.




0-19 VERY WEAK

RESPONSE RATE

My School's Response Rate 68%

- Results not reported for schools with a response rate less than 30%.
- Results not reported for subgroups of less than 10; however, subgroup responses are included in school's aggregate ("All") results.
- · Response rate estimated by dividing the school's April 2014 enrollment by total number of children parents report having at the school.

SURVEYED PARENT RACE



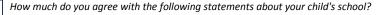
SCHOOL RECOMMENDATION

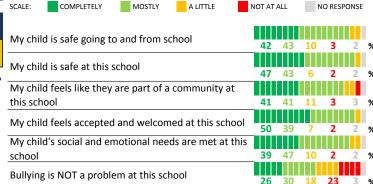
My School's Average Score

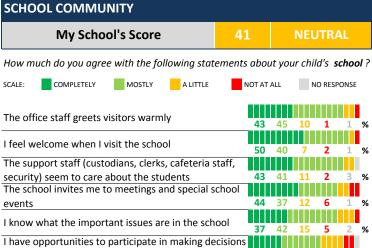
8.0

31 35 19 13

SCHOOL SAFETY







QUALITY OF FACILITIES

My School's Score	44	NEUTRAL
-------------------	----	---------

How would you rate the quality of the following facilities at your school?

SCALE:	EXCELLENT	SATISFACTORY	POOR	DC	N'T KN	OW/DN	IA	NO RE	SPONS	SE
Υοι	ır child's class	room			48	35	1	14	3	%
Cor	mputer lab(s)				47	30	5	15	3	%
Libi	rary				41	31	10	15	4	%
Gyr	m				28	21	26	20	5	%
Foc	od services/nu	tritious meals			26	36	24	10	4	%
Ove	erall cleanline	ss of the school				22		6		0/



that affect the whole school community

My School's Score	41	NEUTRAL
-------------------	----	---------

How much do you agree with the following statements about your child's							
teacher?							
SCALE: COMPLETELY MOSTLY A LITTLE N	OT AT	ALL	N	IO RESP	ONSE		
The teacher(s) respects me							
The teacher(s) respects me		30	3	0	2	%	
The teacher(s) does his or her best to help my child							
learn	55	39	4	1	1	%	
The teacher(s) always has my child's best interest in							
mind	50	40	7	1	2	%	
I am comfortable sharing my concerns with this							
teacher(s)	50	40	8	1	1	%	4
							-
My child can learn a lot from this teacher(s)		40	6	1	2	%	
My child will be more successful as an adult because							9
of this teacher(s)	48	40	9	2	1	%	
The teacher(s) let me know what they are working							ı
on in class	40	31	17	10	2	%	(
The teacher(s) contacts me personally to discuss my						Ĺ	-
child (strengths, weaknesses)	37	29	14	18	1	%	I
The teacher(s) provides suggestions for how to	Tit		ШÌ				-
support my child in school	40	34	13	10	2	%	1
Support my child in school	0	-		-0	alian .	,,,	

ADDITIONAL ITEMS

SCALE: COMPLETELY MOSTLY A LITTLE	NOT AT ALL NO RESPONSE
I'm happy with my child's summer learning	
opportunities.	42 39 13 4 2 %
I feel like grading practices in this school are fair	
r reer like grading practices in this school are fair	39 45 11 3 2 %
The children at this school respect the school staff	
The children at this school respect the school stan	42 41 13 2 2 %
School ID - 400104 Network - Charter	

